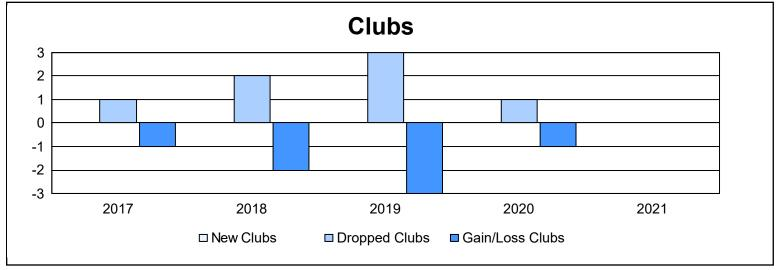
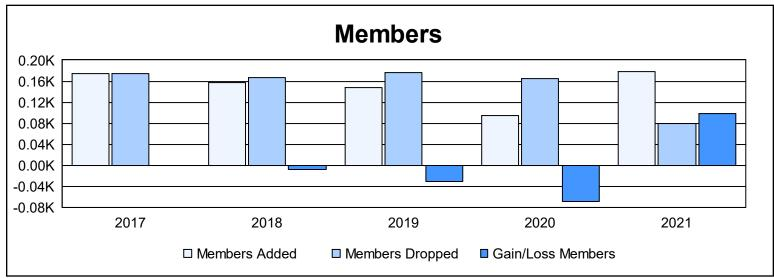
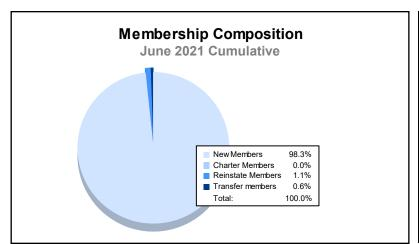
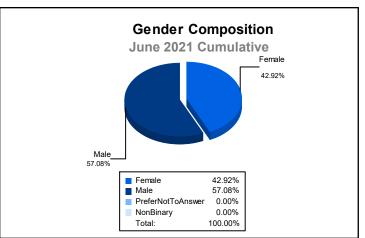
District LD 6 As of June 2021 Cumulative

Year	New Clubs	Dropped Clubs	Gain/ Loss Clubs	New Members	Charter Members	Reinstate Members	Transfer Members	Total Member Added	Total Members Dropped	Gain/ Loss Members
2016-2017	0	1	-1	170	1	3	1	175	175	0
2017-2018	0	2	-2	144	2	10	2	158	166	-8
2018-2019	0	3	-3	124	12	7	4	147	177	-30
2019-2020	0	1	-1	87	2	4	2	95	164	-69
2020-2021	0	0	0	175	0	2	1	178	79	99
Average	0	1	-1	140	3	5	2	151	152	-2









MBR0065 Page 2 of 2 5/10/2022 2:54:00AM